


Passenger Lifts







Our story & heritage

Founded in 1983 in Kilkis, Greece, KLEEMANN is one of the major lift companies in the European and global market, providing any type of residential or commercial passenger and freight lifts, escalators, moving walks, accessibility and marine solutions, parking systems and components.

Its distribution network expands to more than 100 countries.

KLEEMANN stands for innovation in design and technology, for flexibility and pragmatic thinking, for quality products and dedicated service and support.

Integrated manufacturing facilities, highly trained workforce and state-of-the-art IT systems and logistics support enable KLEEMANN to deliver reliable, highly personalised solutions, whatever the challenge.

KLEEMANN timeline



WE ARE THE GLOBAL LIFT SUPPLIER WITH THE BEST PRODUCT RANGE IN THE WORLD

WE ARE EXPERTS IN SPECIAL PROJECTS





WE OFFER WORLD CLASS DESIGN



Development in China

KLEEMANN China was founded in Kunshan in

2()]]

The tower raises at

meters height

Premium quality according to <u>n 6900</u> standards



Gross floor area of the building

square meters (production, logis-tics, offices and testing tower)

Manufacturing capacity

units/year

Global sourcing and worldwide funneling under product quality control, compliant with

8

Global perspective

We expand in more than

countries around the world

KLEEMANN Group facilities cover an area of 255.000 m² in land and 140.000 m² in buildings globally.







Outstanding ride quality

Atlas is designed to deliver both premium quality and exceptional ride comfort. Low noise levels and minimal vibrations ensure a smooth and pleasant passenger experience.

Safety

Feel safe and secure with the guarantee of complete passenger safety.

Ease of installation

Designed for ease of installation and use, reliability and spatial efficiency.

Fast delivery

Place your order and enjoy prompt delivery.







9

ATLAS BASIC SP



Technical Specifications

Rated Load (kg)	375-1000
Suspension	2:1
Machine room	MRL (MR)
Max rated speed (m/s)	1.0/1.6
Min pit depth (mm)	v≤ 1.0m/s 1100 v≤ 1.6m/s 1250
Min clear headroom (mm)	v≤1.0 m/s 3400 v≤1.6m/s 3650
Max entrances	2
Panoramic option	Yes
Type of machnine	KLEEMANN RN
Directives & Standards	EN81-1

ATLAS RL SP

Technical Specifications

-	
Rated Load (kg)	375-1000
Suspension	2:1
Machine room	MRL (MR)
Max rated speed (m/s)	1.0/1.75
Min pit depth (mm)	v=≤1.0 m/s 1150 v=≤ 1.75 m/s 1300
Min clear headroom (mm)	v≤1.0 m/s 3400 v≤1.75 m/s 3650
Max entrances	2
Panoramic option	Yes
Type of machnine	KLEEMANN RN
Directives & Standards	EN81-1



ATLAS GIGAS SP



Technical Specifications	
Rated Load (kg)	1050 - 2500
Suspension	2:1
Machine room	MRL (MR)
Max rated speed (m/s)	1.0/1.6/1.75
Min pit depth (mm)	v≤1.0 m/s 1100 1.0 <v≤1.6 1270<br="" m="" s="">1.6<v≤1.75 1315<="" m="" s="" td=""></v≤1.75></v≤1.6>
Min clear headroom (mm)	v≤ 1.0m/s and Q≤1600 3635mm v≤ 1.0m/s and Q>1600 3750mm v≤ 1.6m/s and Q≤1600 3845mm v≤ 1.6m/s and Q>1600 3960mm v≤ 1.75m/s and Q≤1600 3905mm v≤ 1.75m/s and Q>1600 4020mm
Max entrances	2
Panoramic option	Yes
Type of machnine	KLEEMANN RN
Directives & Standards	EN81-1





World class design

Since 2007, KLEEMANN has launched its creative research, in cooperation with the industrial designer Andreas Zapatinas.

That was the beginning of a new era. Through this rewarding partnership, new technical and aesthetic solutions were explored and developed.

Inspired by human needs, KLEEMANN focuses on shaping new space qualities that lift the passenger's mood and stimulates interaction inside the elevator.






Our cabins


KLEEMANN Design is about life. Going far beyond the elevator design, KLEEMANN cultivates a whole design culture that elevates each and every aspect of its operation. It is a way of thinking, a mindset of innovation.

Rather than thinking of the elevator as a box, KLEEMANN Design thinks of it as a unique space in the building and transforms the whole elevator experience into a new value for the people, the bulding, the envirnoment.





CLASSIC A510 SP



WALL FINISHES Wood veneers



Ceiling 014 Walls Wood veneer IVE 14 Corners-Skirtings Stainless steel mirror Floor Artificial granite Regal white SP Handrail K1 Mirror ¾ height / full width Car Operating Panel KCH 1000

CLASSIC A520 SP



Colours may differ slightly from those shown in the manual owing to the limitations of the printing process.



WALL FINISHES Artificial leather



S7015

S4604

Ceiling O3

Walls Artificial leather BL-7033 Corners-Skirtings Stainles steel mirror Floor Ceramic tile GP31 Black SP Handrail K7 Mirror Full height /full width Car Operating Panel KCH 1000

Colours may differ slightly from those shown in the manual owing to the limitations of the printing process.



A530 SP

WALL FINISHES Split panels



Ceiling O3 Walls Split panel 1635 Corners-Skirtings Stainless steel mirror Floor Ceramic tile GP21 Cream SP Handrail K7 Mirror Full height / full width Car Operating Panel KCH 1000 CLASSIC A710 SP



Colours may differ slightly from those shown in the manual owing to the limitations of the printing process.



WALL FINISHES Artificial leather



S7015

S4604

Ceiling A710 Walls Artificial leather S7005 Corners-Skirtings SStainless steel satin Floor Laminate 8630 Handrail K7 Mirror Full height / half width Car Operating Panel KCH 1000

Colours may differ slightly from those shown in the manual owing to the limitations of the printing process.

Panoramic



WALL FINISHES Stainless steel





Hairline 240 HL+PVD Gold No4+PVD Bronze





No8 + etched 1038 +PVD SD1062

More options available. Please contact your sales engineer.

Colours may differ slightly from those shown in the manual owing to the limitations of the printing process.



WALL FINISHES Stainless steel





Ceiling 010 Walls Stainless steel hairline 240 Floor Rubber 2020T Handrail K2 Mirror Half height / full width Car Operating Panel KCH 1000

No8+PVD Gold Mirror Finish No8 No8+PVD Rose Gold



Etched SD 1038 +PVD No8 + etched SD1062

18

Please contact your sales engineer.

More options available. Colours may differ slightly from those shown in the manual owing to the limitations of the printing process.

L310 SP

19





MODERN LIFE

L320 SP

WALL FINISHES Skinplates



Ceiling 055 Walls Skinplate PPS13 Corners-Skirtings Stainless steel satin Floor Rubber 2020T Handrail K7 Mirror Full height / half width Car Operating Panel KCH 1000

> Colours may differ slightly from those shown in the manual owing to the limitations of the printing process

MODERN LIFE



Ceiling 010 Walls B132W White glass Corners- Skirtings Stainless steel satin Floor Rubber 2020T Handrail K2 Mirror Half height / full width Car Operating Panel KCH 1000







MODERN LIFE L530 SP

WALL FINISHES Stainless steel



Etched SD No8 + etched 1038 +PVD SD1062


Ceiling 014

Wall Mirror finish No8 (back) - Stainless steel hairline 240 (sides) Corners- Skirtings Mirror finish No8 Floor Laminate 8096 Handrail K7 Mirror Half height / full width Car Operating Panel KCH 1000

> More options available. Please contact your sales engineer.

Colours may differ slightly from those shown in the manual owing to the limitations of the printing process.

L710 SP













IVE 14

VC1181

VC1182

WALL FINISHES Stainless steel



Etched SD

1038 +PVD





No8 + etched SD1062





No8+PVD Gold Mirror Finish No8 No8+PVD Rose Gold


Ceiling 014 Walls Stainless steel hairline 240 - wood veneer VC1182 Corners- Skirtings Hairline 240 Floor Rubber 2050T Handrail K7 Mirror Half height / full width Car Operating Panel KCH 1000



T110 SP







Ceiling T110

Walls Melamine A402 SP Door posts Stainless steel satin Floor Artificial granite Regal white SP Handrail K1 Mirror Full height / full width Car Operating Panel KCH 1000

Colours may differ slightly from those shown in the manual owing to the limitations of the printing process

FUTURE TREND T120 SP



WALL FINISHES Melamines



Ceiling T120 Walls Melamine A378 SP Door posts Stainless steel satin Floor Artificial granite Regal white SP Handrail K1 Mirror Full height / full width Car Operating Panel KCH 1000



FUTURE TREND T310 SP

Wall finishes Painted RAL Ceiling T310 Ceiling detail





More options available. Please contact your sales engineer.





Ceilling detail

Wall finishes Painted RAL Ceiling T710

More options available. Please contact your sales engineer.

Colours may differ slightly from those shown in the manual owing to the limitations of the printing process.


Customised design

We have a passion to design cabins that combine innovation, class and functionality. With a solution-driven creative force, our highly specialised design team goes beyond standard, creating custom solutions even for the most challenging of your projects. Offering you flexibility and the best of design solutions, we work with you at all stages providing a totally elevated customer experience.

Work with our specialised design team to create the aesthetics of your ideal cabin










Interior Materials

Combine any colours, materials, lighting and fixtures from our ready-made design lines with numerous styles for walls, ceilings and floors.



Floors

Rubber



Ceramic Tiles





GB21 CREAM SP

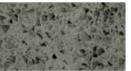
GB31 BLACK SP

Artificial granites





REGAL BLACK SP



REGAL WHITE SP

REGAL GREY SP

Laminates













2102T







REGAL RED SP



Cabin Operating Panels

Flush mounted



Touch sensitive

Surface mounted





Indicators Flush mounted

¥ 16 ~ 17 LCH TFT LCH LCD LCH C300

Landing Operating Panels Flush mounted







Surface mounted



LCH SM1

32







LCH C302



LCH C342

Touch sensitive



LCH TSL 102

Special Features

Magic Mirror

The Magic Mirror is an LCD display, which is functioning as a normal display while it is activated and as a full mirror while it is deactivated.

The surface glass/mirror is constructed to be combined with the LCD display and it complies with the necessary surface, hardness and tension requirements.



Virtual Window

Virtual Window is one of the world's first immersive architecture & experience design elevator products. The display adapts the viewer's point of view in real time, according to the elevator's movement. The patent pending Virtual Window software detects the movement of the elevator car - so it recognises whether it is stationary or moving, its direction, speed and location. This analysis is translated to the movement of the display's content.



Automatic Doors

Solutions for all dimensions, with wide range of options, easy to install and adjust.



Big Vision







Stainless Steel Satin

Full Glass

Projects around the world


Being a reliable and innovative brand, renowned for specialising in unique and customised solutions, KLEEMANN is proud of its projects all around the world.

Through the years, KLEEMANN has developed a wide global network of customers and has fairly gained the position as a most valued lift manufacturer worldwide. KLEEMANN owns manufacturing facilities in Greece, Serbia and China and a wide network of companies around the world.

Thanks to the credibility, special innovative design and flexible and prompt service, as well as the importance to continuous development, KLEEMANN has earned the preference of the market.

For the people in KLEEMANN each project is a chance to go beyond conventional engineering and design!

KLEEMANN customers are unique and so are their projects!




Mary Rose Museum specifications

EAUR

Country	United Kingdom
Location	Brighton
Type of product	Traction MRL lifts





Big Fashion Mall SPECIFICATIONS

Country	Serbia
Location	Belgrade
Type of product	Atlas Gigas, Moving Walks, Escalators





Ferrari & Maserati exhibition centre specifications

Country Location Australia Sydney

Type of product

Atlas MRL lifts



Khartoum Corporate Centre

SPECIFICATIONS


Country	Australia
Location	Macquiarie Park
Type of product	Atlas Gigas





Country	Iceland
Location	Keflavik
Type of product	Atlas Gigas, Escalators






Museum of Contemporary Arts

SPECIFICATIONS

Country	Serbia
Location	Belgrade
Type of product	HADI lift




Mango store specifications

Country	Greece
Location	Rhodes
Type of product	Passenger lift



UWS Kingswood Campus-Library SPECIFICATIONS


Country	Australia
Location	Kingswood
Type of product	Atlas Gigas



Business Centre

SPECIFICATIONS

Country	Romania
Location	Bucharest
Type of product	Duplex traction lifts




American Express Stadium

SPECIFICATIONS

Country	United Kingdom
Location	Brighton
Type of product	Atlas Basic







EmQuartier Shopping Mall specifications

Country	Thailand
Location	Bangkok
Type of product	Maison Lift






Green Gold

SPECIFICATIONS

Country	Croatia
Location	Zagreb
Type of product	Atlas Basic, Atlas Gigas



International airport

SPECIFICATIONS

Country	Greece
Location	Thessaloniki
Type of	Panoramic
product	passenger lifts

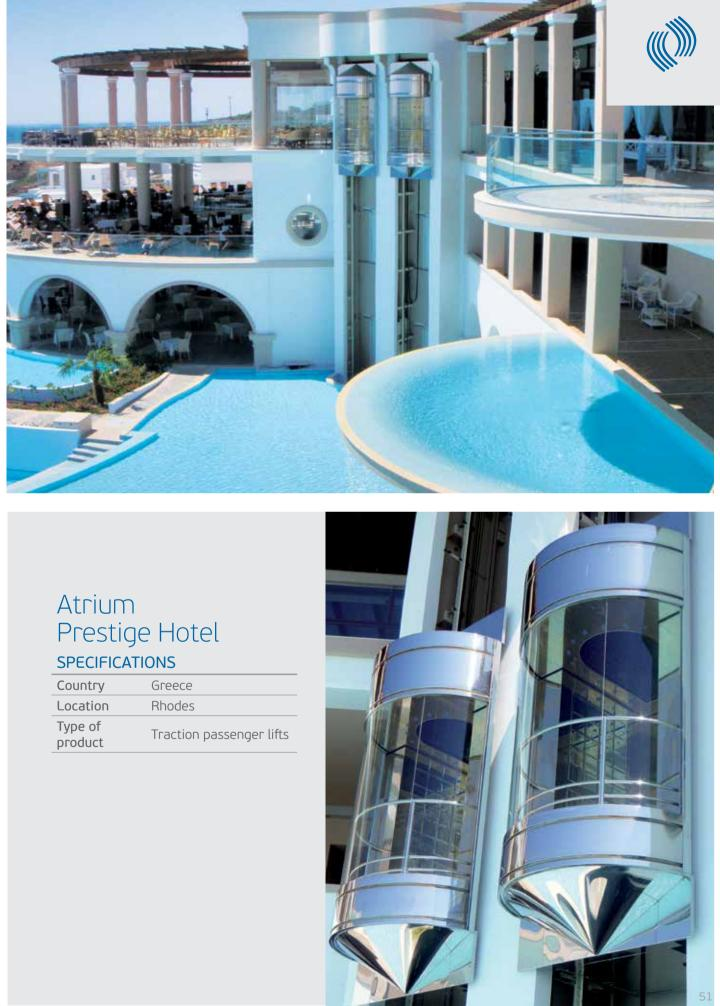


T4 Business Centre

SPECIFICATIONS

Country	Russia
Location	St. Petersburg
Type of	Panoramic
product	passenger lifts





Country	Greece
Location	Rhodes
Type of product	Traction passenger lifts



kleemannlifts.com

While every effort has been to ensure the accuracy of the information in this brochure, KLEEMANN assumes no responsibility for omissions or typographical errors. Images are for demonstration purposes only. They are not suitable for construction/building purposes, nor feasibility studies.

